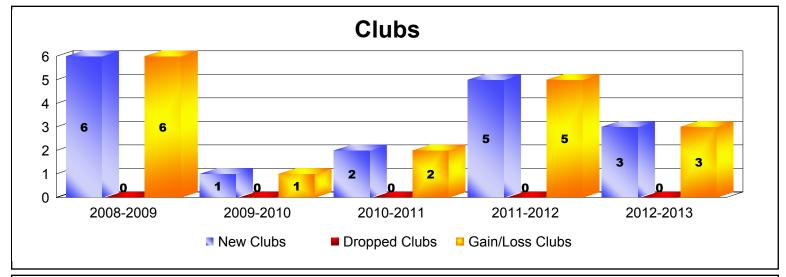
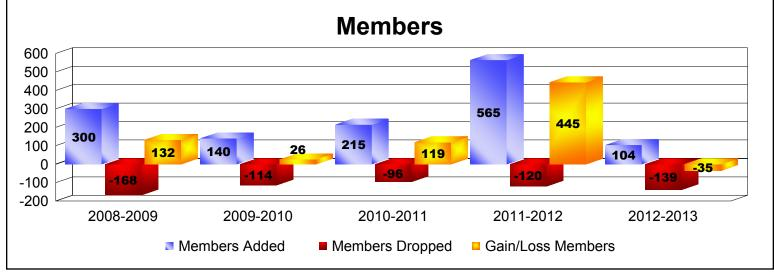
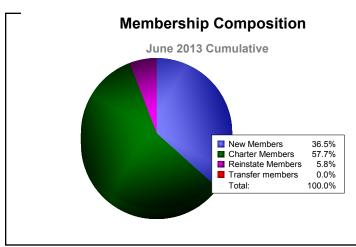
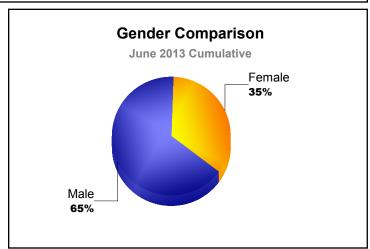
District 322C2 As of June 2013 Cumulative

Year	New Clubs	Dropped Clubs	Gain/ Loss Clubs	New Members	Charter Members	Reinstate Members	Transfer Members	Total Member Added	Total Members Dropped	Gain/ Loss Members
2008-2009	6	0	6	116	162	22	0	300	-168	132
2009-2010	1	0	1	107	20	12	1	140	-114	26
2010-2011	2	0	2	129	49	36	1	215	-96	119
2011-2012	5	0	5	402	116	44	3	565	-120	445
2012-2013	3	0	3	38	60	6	0	104	-139	-35
Average	3	0	3	158	81	24	1	265	-127	137





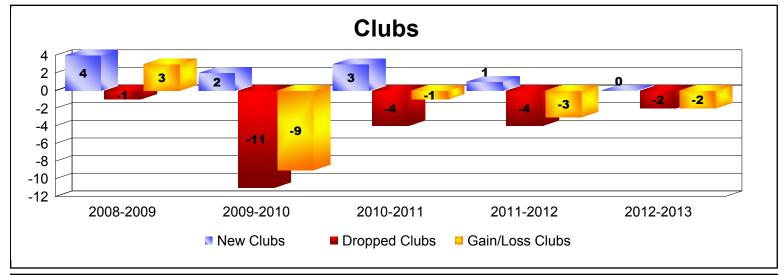


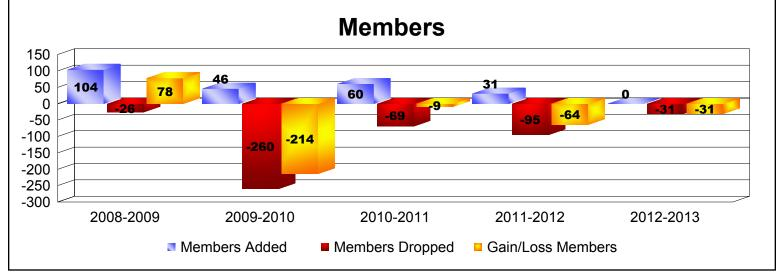



MBR0065 Page 1 of 2 9/12/2013 11:19:36AM

District 322C2 As of June 2013 Cumulative

Year	New Clubs	Dropped Clubs	Gain/ Loss Clubs	New Members	Charter Members	Reinstate Members	Transfer Members	Total Member Added	Total Members Dropped	Gain/ Loss Members
2008-2009	4	-1	3	11	91	2	0	104	-26	78
2009-2010	2	-11	-9	2	41	3	0	46	-260	-214
2010-2011	3	-4	-1	0	60	0	0	60	-69	-9
2011-2012	1	-4	-3	0	20	11	0	31	-95	-64
2012-2013	0	-2	-2	0	0	0	0	0	-31	-31
Average	2	-4	-2	3	42	3	0	48	-96	-48







MBR0065 Page 2 of 2 9/12/2013 11:19:36AM